

Analysis Overview

Collection Information

Date of Analysis:05-Sep-2014 10:27:10Circulation System:generic MARC/852 holdings

Data Integrity: Good: 99.06% holdings recognized

of Records: 10766
of Holdings: 11675
Recognized Call Numbers: 11565
Average Age: 2004
Enrollment: 970
Items per Student: 11.92

School Information

WHITES CREEK COMP HIGH SCHOOL 7277 OLD HICKORY BLVD WHITES CREEK, TN 37189

Contact Information

Name: Librarian Phone: xxx-xxxx

Phone (alt):

Fax:

Email: jon.duncan@flr.follett.com

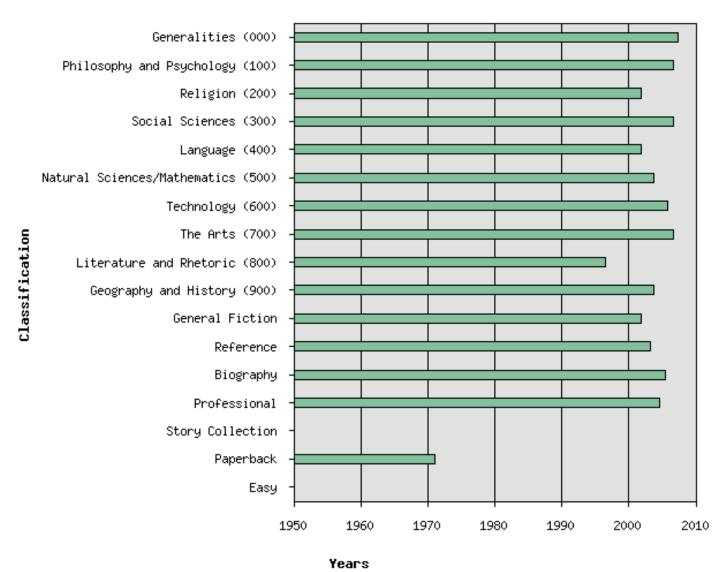
Email (alt):

Prepared By: Librarian 05-Sep-2014 10:27:10

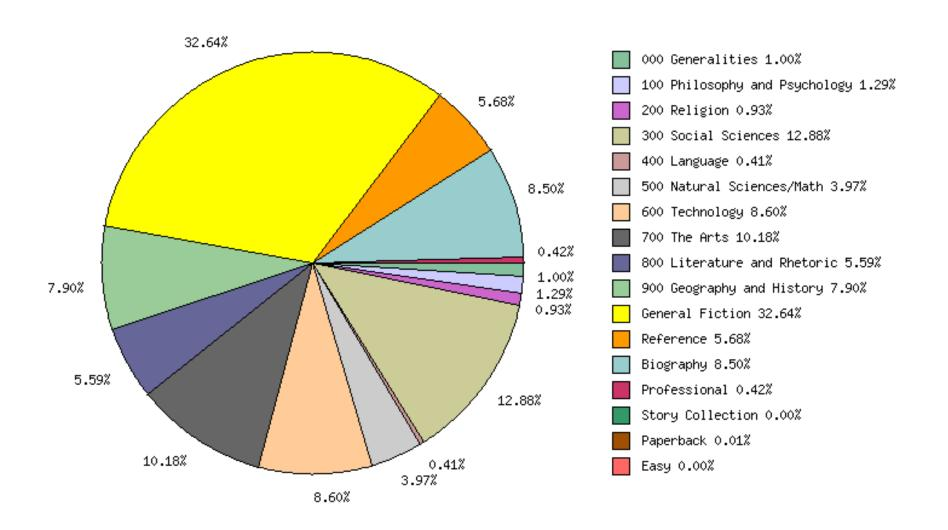
Collection Analysis (by 100s)

	The Hundred Divisions	Average Age	Items	% of Collection
000	Generalities	2007	116	1.00%
100	Philosophy and Psychology	2007	149	1.29%
200	Religion	2002	108	0.93%
300	Social Sciences	2007	1489	12.88%
400	Language	2002	47	0.41%
500	Natural Sciences/Mathematics	2004	459	3.97%
600	Technology	2006	995	8.60%
700	The Arts	2007	1177	10.18%
800	Literature and Rhetoric	1997	646	5.59%
900	Geography and History	2004	914	7.90%
	Hundred Divisions Totals	2005	6100	52.75%
	Additional Category Listings			
	General Fiction	2002	3775	32.64%
	Reference	2003	657	5.68%
	Biography	2005	983	8.50%
	Professional	2005	49	0.42%
	Story Collection	n/a	0	0.00%
	Paperback	1971	1	0.01%
	Easy	n/a	0	0.00%
	Additional Category Listings Totals	2003	5465	47.25%
	Totals	2004	11565	

Collection Analysis (by 100s) - Average Age



Collection Analysis (by 100s) - Main Classification Percentages



Prepared By: Librarian 05-Sep-2014 10:27:10

Collection Analysis (by 10s)

The	Hundreds Divisions	Age	Items	% of Collection
000	Generalities	2008	57	0.49%
010	Bibliography	2004	4	0.03%
020	Library and Information Sciences	2004	12	0.10%
030	General Encyclopedic Works	2010	26	0.22%
040	n/a	n/a	0	0.00%
050	General Serial Publications	n/a	0	0.00%
060	General Organizations and Museology	1998	1	0.01%
070	News Media, Journalism, Publishing	2006	11	0.10%
080	General Collections	2003	5	0.04%
090	Manuscripts and Rare Books	n/a	0	0.00%
	Generalities Totals	2007	116	1.00%
100	Philosophy and Psychology	2011	1	0.01%
110	Metaphysics	2005	1	0.01%
120	Epistemology, Causation, Humankind	2005	1	0.01%
130	Paranormal Phenomena	2006	42	0.36%
140	Specific Philosophical Schools	2005	1	0.01%
150	Psychology	2006	69	0.60%
160	Logic	n/a	0	0.00%
170	Ethics	2008	31	0.27%
180	Ancient, Medieval, Oriental Philosophy	2011	1	0.01%
190	Modern Western Philosophy	2001	2	0.02%
	Philosophy and Psychology Totals	2007	149	1.29%
200	Religion	2006	25	0.22%
210	Philosophy and Theory of Religion	n/a	0	0.00%
220	Bible	2003	6	0.05%
230	Christianity/Christian Theology	2007	1	0.01%
240	Christian Moral & Devotional Theology	2009	3	0.03%
250	Christian Orders & Local Church	2004	2	0.02%
260	Social and Ecclesiastical Theology	n/a	0	0.00%
270	History of Christianity	2001	3	0.03%
280	Christian Denominations & Sects	2001	3	0.03%
290	Comparative and Other Religions	2000	65	0.56%
	Religion Totals	2002	108	0.93%

Prepared By: Librarian 05-Sep-2014 10:27:10

Collection Analysis (by 10s)

The	Hundreds Divisions	Age	Items	% of Collection
300	Social Sciences	2007	234	2.02%
310	Collections of General Statistics	2008	1	0.01%
320	Political Science	2008	176	1.52%
330	Economics	2008	174	1.50%
340	Law	2008	115	0.99%
350	Public Admin and Military Science	2008	64	0.55%
360	Social Problems and Services	2007	362	3.13%
370	Education	2009	162	1.40%
380	Commerce, Commun., Transportation	2008	22	0.19%
390	Customs, Etiquette, Folklore	1999	179	1.55%
	Social Sciences Totals	2007	1489	12.88%
400	Language	2006	1	0.01%
410	Linguistics	1997	7	0.06%
420	English and Old English	2003	32	0.28%
430	Germanic Languages, German	n/a	0	0.00%
440	Romance Languages, French	2005	4	0.03%
450	Italian, Romanian, Rhaeto-Romanic	n/a	0	0.00%
460	Spanish and Portuguese Languages	2000	3	0.03%
470	Italic Languages, Latin	n/a	0	0.00%
480	Hellenic Languages, Classical Greek	n/a	0	0.00%
490	Other Languages	n/a	0	0.00%
	Language Totals	2002	47	0.41%
500	Natural Sciences/Mathematics	2005	41	0.35%
510	Mathematics	2007	20	0.17%
520	Astronomy and Allied Sciences	2005	32	0.28%
530	Physics	2005	47	0.41%
540	Chemistry and Allied Sciences	2001	46	0.40%
550	Earth Sciences	2005	70	0.61%
560	Paleontology, Paleozoology	2006	6	0.05%
570	Life Sciences, Biology	2005	94	0.81%
580	Plants	1993	19	0.16%
590	Animals	2002	84	0.73%
	Natural Sciences/Mathematics Totals	2004	459	3.97%

Prepared By : Librarian 05-Sep-2014 10:27:10

Collection Analysis (by 10s)

The	Hundreds Divisions	Age	Items	% of Collection
600	Technology	2003	24	0.21%
610	Medical Sciences, Medicine	2007	633	5.47%
620	Engineering and Allied Operations	2007	114	0.99%
630	Agriculture	2004	38	0.33%
640	Home Economics and Family Living	2002	124	1.07%
650	Management Auxiliary Services	2006	39	0.34%
660	Chemical Engineering	2006	9	0.08%
670	Manufacturing	2006	5	0.04%
680	Manufacture for Specific Uses	2000	6	0.05%
690	Buildings	2004	3	0.03%
	Technology Totals	2006	995	8.60%
700	The Arts	2001	45	0.39%
710	Civic and Landscape Art	n/a	0	0.00%
720	Architecture	2006	19	0.16%
730	Plastic Arts, Sculpture	1998	7	0.06%
740	Drawing and Decorative Arts	2008	501	4.33%
750	Painting and Paintings	2001	29	0.25%
760	Graphic Arts, Print Making	2000	1	0.01%
770	Photography and Photographs	2004	24	0.21%
780	Music	2005	84	0.73%
790	Recreational and Performing Arts	2006	467	4.04%
	The Arts Totals	2007	1177	10.18%
800	Literature and Rhetoric	2000	164	1.42%
810	American Literature in English	1995	282	2.44%
820	English and Old English Literatures	1996	170	1.47%
830	Literatures of Germanic Languages	1997	8	0.07%
840	Literatures of Romance Languages	1983	2	0.02%
850	Italian, Romanian, Rhaeto-Romanic	2001	1	0.01%
860	Spanish and Portuguese Literatures	1994	2	0.02%
870	Italic Literatures, Latin	n/a	0	0.00%
880	Hellenic Literatures, Classical Greek	1992	16	0.14%
890	Literatures of Other Languages	1913	1	0.01%
	Literature and Rhetoric Totals	1997	646	5.59%

Prepared By: Librarian 05-Sep-2014 10:27:10

Collection Analysis (by 10s)

The	Hundreds Divisions	Age	Items	% of Collection
900	Geography and History	2003	29	0.25%
910	Geography and Travel	2001	42	0.36%
920	Biography, Genealogy, Insignia	2002	53	0.46%
930	History of Ancient World	2002	51	0.44%
940	General History of Europe	2004	185	1.60%
950	General History of Asia	2004	88	0.76%
960	General History of Africa	2005	41	0.35%
970	General History of North America	2004	389	3.36%
980	General History of South America	2004	35	0.30%
990	General History of Other Areas	2009	1	0.01%
	Geography and History Totals	2004	914	7.90%

Additional Category Listings

General Fiction	2002	3775	32.64%
Reference	2003	657	5.68%
Biography	2005	983	8.50%
Professional	2005	49	0.42%
Story Collection	n/a	0	0.00%
Paperback	1971	1	0.01%
Easy	n/a	0	0.00%
Additional Category Listings Totals	2003	5465	47.25%

Totals 2004 11565

Prepared By: Librarian 05-Sep-2014 10:27:10

Balanced Dewey Comparisons

Hundreds Divisions

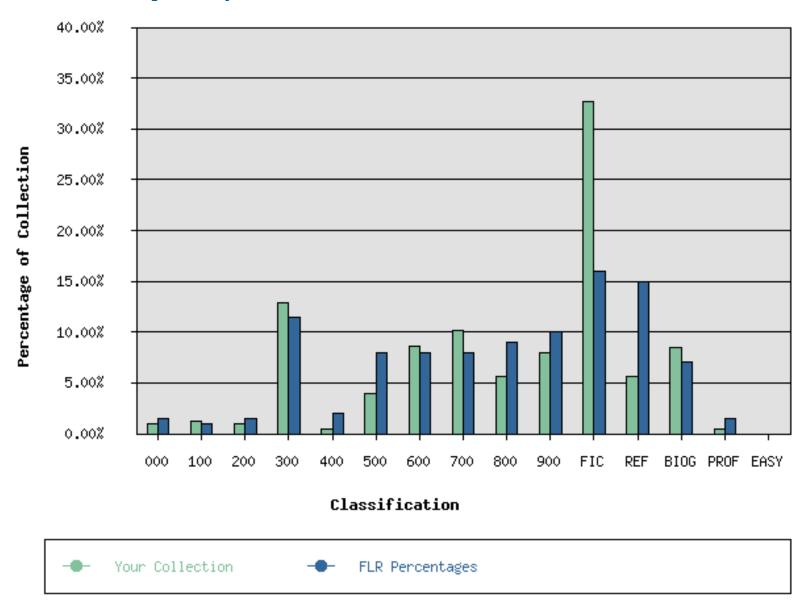
		Avg Age	Items	% of Collection	FLR Bal. Dewey	Difference
000	Generalities	2007	116	1.00%	1.50%	-0.50%
100	Philosophy and Psychology	2007	149	1.29%	1.00%	0.29%
200	Religion	2002	108	0.93%	1.50%	-0.57%
300	Social Sciences	2007	1489	12.88%	11.50%	1.38%
400	Language	2002	47	0.41%	2.00%	-1.59%
500	Natural Sciences/Mathematics	2004	459	3.97%	8.00%	-4.03%
600	Technology	2006	995	8.60%	8.00%	0.60%
700	The Arts	2007	1177	10.18%	8.00%	2.18%
800	Literature and Rhetoric	1997	646	5.59%	9.00%	-3.41%
900	Geography and History	2004	914	7.90%	10.00%	-2.10%

Additional Category Listings

General Fiction	2002	3775	32.64%	16.00%	16.64%
Reference	2003	657	5.68%	15.00%	-9.32%
Biography	2005	983	8.50%	7.00%	1.50%
Professional	2005	49	0.42%	1.50%	-1.08%
Story Collection	n/a	0	0.00%	n/a	n/a
Paperback	1971	1	0.01%	n/a	n/a
Easy	n/a	0	0.00%	0.00%	0.00%

Totals 2004 11565

Balanced Dewey Comparisons



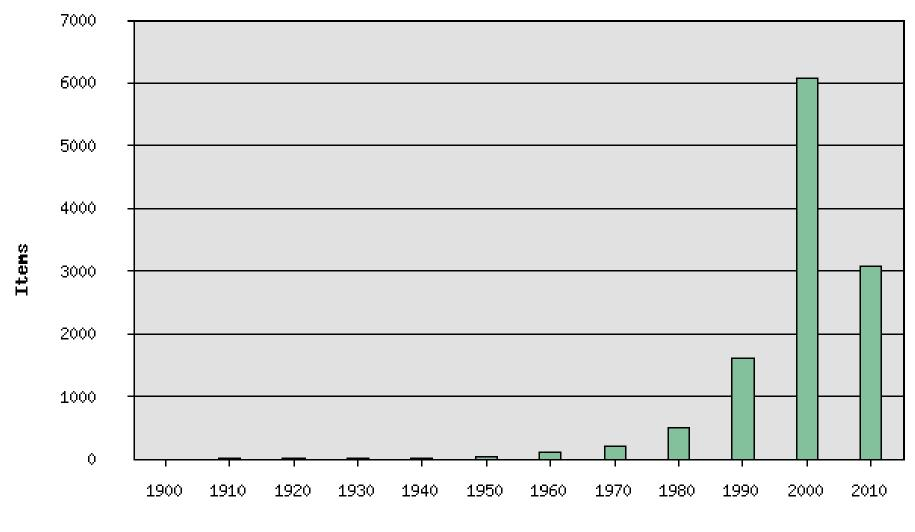
Prepared By : Librarian 05-Sep-2014 10:27:10

Collection By Year

Decade	# of Books	
1900	0	
1910	1	
1920	6	
1930	6	
1940	18	
1950	44	
1960	115	
1970	194	
1980	488	
1990	1617	
2000	6071	
2010	3078	
No year given/out of range	37	
Total	11675	

Prepared By: Librarian 05-Sep-2014 10:27:10

Collection By Year



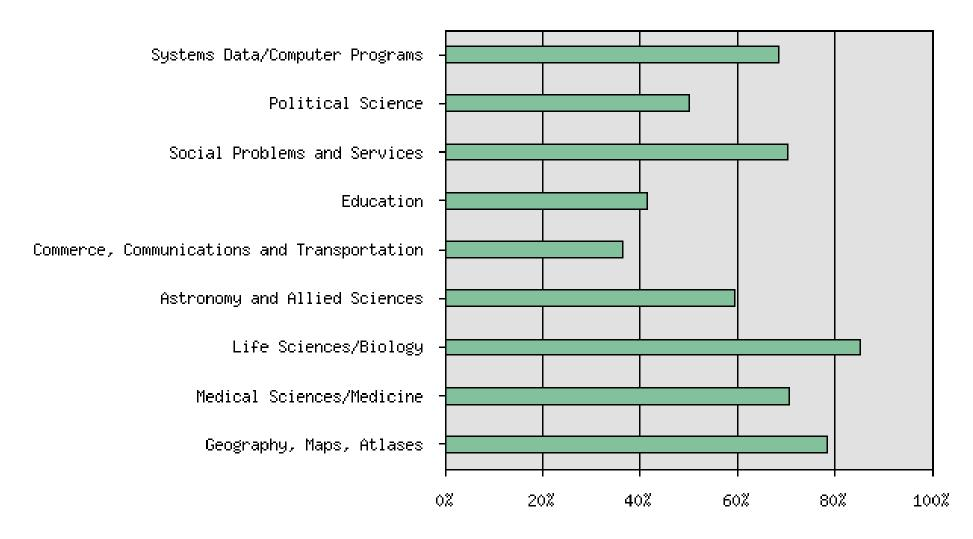
Prepared By : Librarian 05-Sep-2014 10:27:10

Age Sensitivity

	Dewey Ranges	Acceptable Age (Years)	Items in Collection		Aged
003-007	Systems Data/Computer Programs	3	35	24	68.57%
320-329	Political Science	5	176	88	50.00%
361-369	Social Problems and Services	5	362	255	70.44%
370-379	Education	5	162	67	41.36%
380-389	Commerce, Communications and Transportation	5	22	8	36.36%
520-529	Astronomy and Allied Sciences	5	32	19	59.38%
570-579	Life Sciences/Biology	5	94	80	85.11%
610-619	Medical Sciences/Medicine	5	633	447	70.62%
910-919	Geography, Maps, Atlases	5	42	33	78.57%

Prepared By: Librarian 05-Sep-2014 10:27:10

Age Sensitivity



Percent of Collection Beyond Age Range

Prepared By: Librarian 05-Sep-2014 10:27:10

The Hundred Divisions (Summary)

000 010	Generalities Bibliography	500 510	Natural Sciences/Mathematics Mathematics
020	Library and Information Sciences	520	Astronomy and Allied Sciences
030	General Encyclopedic Works	530	Physics
040	n/a	540	Chemistry and Allied Sciences
050	General Serial Publications	550	Earth Sciences
060	General Organizations and Museology	560	Paleontology, Paleozoology
070	News Media, Journalism, Publishing	570	Life Sciences, Biology
080	General Collections	580	Plants
090	Manuscripts and Rare Books	590	Animals
100	Philosophy and Psychology	600	Technology
110	Metaphysics	610	Medical Sciences, Medicine
120	Epistemology, Causation, Humankind	620	Engineering and Allied Operations
130	Paranormal Phenomena	630	Agriculture
140	Specific Philosophical Schools	640	Home Economics and Family Living
150	Psychology	650	Management Auxiliary Services
160	Logic	660	Chemical Engineering
170	Ethics	670	Manufacturing
180	Ancient, Medieval, Oriental Philosophy	680	Manufacture for Specific Uses
190	Modern Western Philosophy	690	Buildings
200	Religion	700	The Arts
210	Philosophy and Theory of Religion	710	Civic and Landscape Art
220	Bible	720	Architecture
230	Christianity/Christian Theology	730	Plastic Arts, Sculpture
240	Christian Moral & Devotional Theology	740	Drawing and Decorative Arts
250	Christian Orders & Local Church	750	Painting and Paintings
260	Social and Ecclesiastical Theology	760	Graphic Arts, Print Making
270	History of Christianity	770	Photography and Photographs
280	Christian Denominations & Sects	780	Music
290	Comparative and Other Religions	790	Recreational and Performing Arts
300	Social Sciences	800	Literature and Rhetoric
310	Collections of General Statistics	810	American Literature in English
320	Political Science	820	English and Old English Literatures
330	Economics	830	Literatures of Germanic Languages
340	Law	840	Literatures of Romance Languages
350	Public Admin and Military Science	850	Italian, Romanian, Rhaeto-Romanic
360	Social Problems and Services	860	Spanish and Portuguese Literatures
370	Education	870	Italic Literatures, Latin
380	Commerce, Commun., Transportation	880	Hellenic Literatures, Classical Greek
390	Customs, Etiquette, Folklore	890	Literatures of Other Languages
400	Language	900	Geography and History
410	Linguistics	910	Geography and Travel
420	English and Old English	920	Biography, Genealogy, Insignia
430	Germanic Languages, German	930	History of Ancient World
440	Romance Languages, French	940	General History of Europe
450	Italian, Romanian, Rhaeto-Romanic	950	General History of Asia
460	Spanish and Portuguese Languages	960	General History of Africa
470	Italic Languages, Latin	970	General History of North America
480	Hellenic Languages, Classical Greek	980	General History of South America
490	Other Languages	990	General History of Other Areas